



Composite Door Collection

INTRODUCING


THE GALLERY COMPOSITE DOOR

Make A Statement

Whether you're returning home from a busy day or welcoming a visitor, you want your front door to create a great first impression so only the most stunning doors feature in our collection.

Take inspiration from our contemporary and traditional door styles to choose the look which compliments your home. Bold colours, finished to modern technical standards will not only enhance the appearance of your home but require virtually no maintenance so you can relax in the knowledge that the hard work has been done for you.





Make An Entrance

Let your door really make an entrance by selecting stylish accessories. Handles can be fitted in either modern handle positions or choose a more traditional door pull fitted centrally together with the heritage lock position.

Stunning glazing options allow you to flood your hallway with light, compliment the colour of the door with coloured glass, or maintain your privacy by choosing a solid door panel.

No need to worry about heat loss either as our doors are well insulated and we only use the most energy efficient glass.



Our Composite Door Collection is a complete range of thermally efficient composite doors manufactured to the highest quality standards. Choose from Traditional or Contemporary Styles to best suit your home.

We can also offer toplights and sidelights to accompany your door when required in either a matching composite side panel or glass options.

For disabled access we offer a Building Regulations Part M compliant aluminium threshold.





How many times have you thought... have I locked my door?

We've all been there! With Kubu you'll never have to worry if your door is unlocked again.

Kubu uses smart and simple technology to monitor your lock in real time. You'll be able to check the status of your door no matter where you are, at any time of the day, right from the Kubu app on your phone.

All our doors can be equipped for Kubu smart – sensor technology.

Simply visit www.kubu-home.com once your door is fitted, and you will never have to worry about whether you remembered to lock your door again. With Kubu say goodbye to uncertainty and hello to peace-of-mind.

Be sure it's secure

What does the Kubu App do?



It lets you see the status of your door (locked/unlocked)



Get notifications with every turn of the key.





You can schedule notifications when you want.



At anytime, day or night.



t shows the history of your doors.



On all the doors in your home.



You can share your door with family and friends.



On all the homes that you look after



Its perimeter feature stops you leaving your home



Peace-of-mind with a 10 Year Security Guarantee and 10 Year Mechanical Warranty



Kubu gives me peace of mind; I can check if my daughter locked the door on her way out. 99



that nagging doubt about whether I remembered to lock the door; I just quickly check the app ??



Kubu smart locks are only available on doors with Lever/Lever or L/Pad handles

Lock Position Options

Sometimes the small details really make the difference. That's why we've even considered lock positions when it comes to creating the perfect door. Simply choose the option that best suits you to add the personal finishing touch.

High Level Lock



The High Level Lock option allows you to place the lock higher up the door for all slam shut designs.



The Low Level Lock option places the lock in the central region of the door*

Pull Bar Length Options**

Big and chunky, small and dainty, the choice is yours. We have various pull bar lengths to let you add yet another personal stamp on your chosen door. Simply choose an option and we'll do the rest!

Level Lock

Low



Medium - 1200mm





^{**}Pull bars will be fitted outside as standard with a thumbturn inside.

^{*}Cylinder position may vary depending on the size of the door and threshold choice as each door is bespoke and made to order. Images are for illustration purposes only. Check with your Installer for more details.

Traditional Doors

Traditional doors, replicating popular timeless designs, feature defined mouldings and realistic wood-grain embossing.

Suitable for a variety of homes, these doors enhance entryway appearance. With a vast selection of styles, colours, and decorative glass options, they cater to diverse tastes.

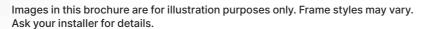
Furniture can be tailored, including the choice of finger pulls instead of standard lever handles.











Contemporary Doors

Grained contemporary doors replicate modern timber door styles. With colour matching cassettes to frame the glass, they offer a range of modern designs with a wide choice of glazing options.

Many doors offer the option of central glazing or offset glazing on the hinge side.



Urban Doors

The Urban range of modern doors has a smooth finish, creating a clean, modern look.



Side Lights and Top Lights

For larger openings, we offer a range of sidelights and toplights to complement the composite door. With a multitude of frame options and decorative glass choices, sidelights and toplights are designed to be an integral part of the entrance system.



More information on page 38.



Urban Seminole 4



The urban door is a truly futuristic contemporary door with a smooth finish



Urban Seminole 4 (Black) Cameo Glazing





Glacier

Midnight Black Bullion



Edge

Deco

Choose from either the patterned glazing options or a Pilkington obscured glass design. (Page 37)



Urban Seminole 4 (Slate) Deco Glazing



Urban Seminole 4 (Anthracite Grey) Midnight Black Glazing



Urban Seminole 4 (Silver Grey) Bullion Glazing



Urban Seminole 4 Shown In Blue With Edge Glazing

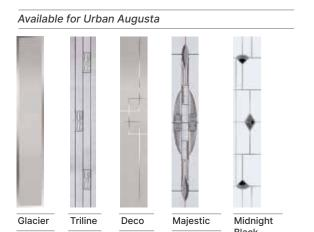
Urban Seminole 4 Shown In Bahia Blue With Glacier Glazing

8

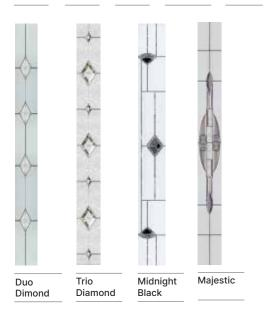
Urban Augusta / Urban Augusta Long



Urban Augusta is a smooth futuristic door which allows plenty of light into your home







9



Urban Augusta Long (Anthracite Grey) Edge Glazing



Urban Augusta (Chartwell Green) Triline Glazing



Urban Augusta Long (Agate Grey) Trio Diamond Glazing



Urban Augusta (White) Deco Glazing

Choose from either the patterned glazing options or a Pilkington obscured glass design. (Page 37)



Urban Augusta Shown In Silver Grey With Glacier Glazing

10

Shown In Black With Majestic Glazing

Carnoustie, Penina & Birkdale

Our Most Popular Traditional Composite Doors



Carnoustie (Agate Grey) Majestic Glazing



Penina (Chartwell Green) Duo Diamond Glazing



Birkdale (Black) Grace Arch Glazing



Carnoustie (Moonshine) Cameo Glazing



Carnoustie
Shown In Anthracite Grey with Edge Glazing



* Only available with Carnousite door style

Choose from either the patterned glazing options or a Pilkington obscured glass design (Page 37)

^{**} Only available with Penina and Birkdale door styles

St Andrews

The Charming St Andrews Solid Door, Perfectly Reminiscent of the 1930s

Choose from either the patterned glazing options below or a Pilkington obscured glass design (Page 37)



Oasis

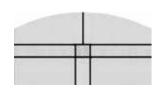


Trio Diamond





Majestic





Glacie



Cameo



St AndrewsShown in Moonshine with Majestic Glazing









St Andrews (Black) Edge Glazing

St Andrews (Anthracite Grey) Cameo Glazing

St Andrews (Twilight)
Tate Glazing

St Andrews (Red) Oasis Glazing







Riviera, Portrush & Sunburst

Make a Statement with Our Stunning and Stylish Riviera, Portrush & Sunburst Doors



Riviera (Chartwell Green) Duo Diamond Glazing



Portrush (Red) Grace Glazing



Portrush Sunburst (Sliver Grey) Clear Glazing*



Portrush Sunburst (Agate Grey) Clear Glazing*



Clear glazing with integral bar feature in Sunburst door replicates astragal bars.

 $st\!$ Sunburst door only available with clear or obscure glass.




Portrush (Cotswold Blue) Tate Glazing



Riviera
Shown In Blue with Oasis Glazing

Choose from either the patterned glazing options or a Pilkington obscured glass design (Page 37)




Midnight Black

Turnberry & Gleneagles

The beautiful and classic Turnberry & Gleneagles doors feature large windows that let natural light flood your hallway



Turnberry (Agate Grey) Grace Glazing







Shown In Chartwell Green with Tate Glazing

Choose from either the patterned glazing options below or a Pilkington obscured glass design (Page 37)



Gleneagles (Green) Trio Diamond Glazing



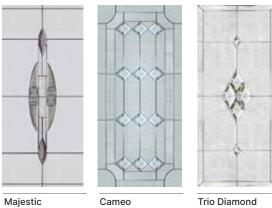
Gleneagles (Black) Tate Glazing



Gleneagles (Black) Cameo Glazing



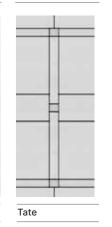
Turnberry (Bahia Blue) Grace Glazing



Cameo Trio Diamond







Lytham & Lytham Grid

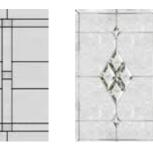
With its large glazed area, the Lytham lets light flood through

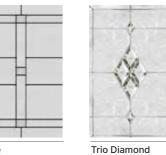
Lytham Grid

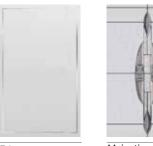
Choose from either the patterned glazing options below or a Pilkington obscured glass design (Page 37)


























Enclosed Mini Blind



Shown In Slate Grey with Nordic Glazing








Lytham (Azure) Tate Glazing



Clear Glazing*





Lytham (Green) Cameo Glazing

^{*}Lytham grid door only available with clear or obscure glass.



STANDARD COLOUR COLLECTION



COLLECTION



Shadow

Silver Grey

Agate Grey

Sage

Slate

Military Grey

Troon, Muirfield & Muirfield Solid

A traditional 6 panel door with either 2 or 4 small glazing details



Troon (Very Berry)
Tate Glazing



Muirfield (Vanilla) Majestic Glazing



Muirfield Solid (Black)

Muirfield Solid



Muirfield (Black) Midnight Black Glazing



Troon (Victory Blue) Sycamore Glazing



Muirfield (Cotswold)
Trio Diamond Glazing

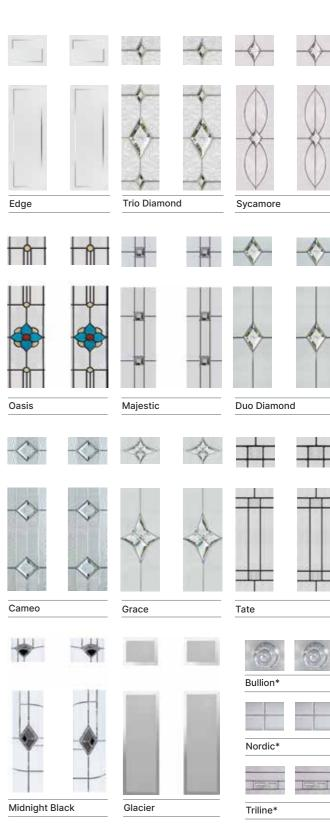


Troon (Agate Grey) Grace Glazing



TroonShown In Chartwell Green with Midnight Black Glazing

Choose from either the patterned glazing options or a Pilkington obscured glass design. (Page 37)



*Only available with the Muirfield Door

the Muirfield Door

Farmhouse Belfry & Farmhouse Belfry 3

Opt for Heritage door furniture to achieve the look of a traditional door

Farmhouse Belfry



Farmhouse Belfry (White) Bullion Glazing



Farmhouse Belfry 3 (Chartwell Green) Deco Glazing



Farmhouse Belfry 3 (Cotswold Blue) Cameo Glazing



Farmhouse Belfry Cameo Glazing



Farmhouse Belfry (Sliver Grey) Glacier Glazing



Farmhouse Belfry (Nimbus) Edge Glazing



Farmhouse Belfry (Rosewood) **Bullion Glazing**




Farmhouse Belfry (Military Grey) Deco Glazing



Bullion





Choose from either the patterned glazing options below or a Pilkington obscured glass design. (Page 37)



Farmhouse Belfry Shown In Anthracite Grey with Edge Glazing

Farmhouse Sunningdale & Farmhouse Solid

Farmhouse Sunningdale

Farmhouse Sunningdale (Victory Blue) Duo Diamond Glazing

Majestic



Farmhouse Solid (Agate Grey)

Duo Diamond



Farmhouse Sunningdale (Slate Grey) Tate Glazing



Farmhouse Solid (Rosewood)



Farmhouse Sunningdale (Green) Trio Diamond Glazing



Farmhouse Sunningdale (Nimbus) Cameo Glazing



Farmhouse Solid (Anthracite Grey)



Farmhouse Sunningdale Shown In Slate Grey with Sycamore Glazing




Cameo

Choose from either the patterned glazing options below or a Pilkington obscured glass design. (Page 37)

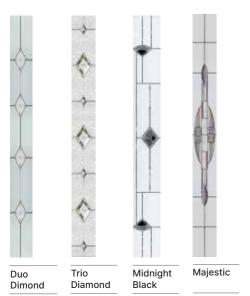
Grace

Monza II - Solid, Augusta & Augusta Long

With its contemporary linear etch detailing, the Monza II is a stunning door available as a glazed or solid option









Monza II Solid Shown In Anthracite Grey

Choose from either the patterned glazing options or a Pilkington obscured glass design. (Page 37)

Monza II Augusta Long



Monza II Augusta Long (Victory Blue) Nordic Glazing



Monza II Augusta Long (Silver Grey) Trio Diamond Glazing



Monza II Solid (Agate Grey)

Monza II Augusta



Monza II Augusta (Chartwell Green) Glacier Glazing



Monza II Solid

Monza II Augusta Long (Anthracite Grey) Triline Glazing

Vilamoura

Give your home a contemporary twist with the Vilamoura and completely transform the look of your space

Midnight



VilamouraShown In Cotswold with Glacier Glazing



Vilamoura Shown In Anthracite Grey with Majestic Glazing




Vilamoura (Bahia Blue) Oasis Glazing



Vilamoura (Slate Grey) Triline Glazing



Choose from either the patterned glazing options below or a Pilkington obscured glass design. (Page 37)



Tate

Nordic

Cameo

Augusta & Augusta Long

With its simple slim glazed panel and parallel pull handle, the Augusta has a clean modern style





Augusta Long (Shadow) Triline Glazing

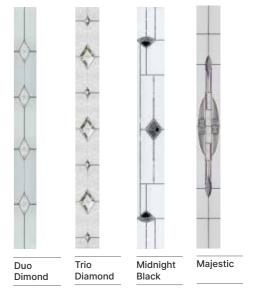
Augusta (Cotswold) Majestic Glazing



Choose from either the patterned glazing options or a







Pilkington obscured glass design. (Page 37)

Seminole 4

A mediterranean style with four decorative lites allowing light to stream in without compromising your privacy



Seminole 4 (Shadow) Midnight Black Glazing

Seminole 4 (Moonshine) Cameo Glazing



















Duo Diamond









Glacier





Choose from either the patterned glazing options or a Pilkington obscured glass design (Page 37)





Seminole 4 (Citrine) Sycamore Glazing



Seminole 4 Shown In Victory Blue with Nordic Glazing

Seminole 4 Shown In Bolero with Edge Glazing

Decorative Glass

Pilkington Obscure Patterns



	C	on	npo	osi	te I	Do	ors																		
Decorative Glass Design Availability	Birkdale	Carnoustie	Penina	Riviera	Portrush	Portrush Sunburst	Turnberry	Lytham	Lytham Grid	Troon	Muirfield	St Andrews	Gleneagles	F/House Belfry	F/House Belfry 3	F/House Sunningdale	Monza II Augusta	Monza II Augusta Long	Vilamoura	Augusta	Augusta Long	Seminole 4	Urban Seminole 4	Urban Augusta	Urban Augusta Long
Bullion	X	X	X	Х	X	Х	X	X	Х	Х	$\overline{\checkmark}$	X	X	<u>~</u>	V	X	X	Х	X	X	X	<u>~</u>	 ✓	X	X
Duo Diamond	V	$\overline{\checkmark}$	$\overline{\checkmark}$	∑ í	$\overline{\checkmark}$	Х	X	X	Х	V	$\overline{\checkmark}$	Х	X	X	Х	$\overline{\checkmark}$	X	$\overline{\checkmark}$	$\overline{\checkmark}$	X	$\overline{\checkmark}$	$\overline{\mathbf{V}}$	X	X	$\overline{\checkmark}$
Oasis	V	$\overline{\checkmark}$	$\overline{\checkmark}$	V	$\overline{\checkmark}$	Х	X	X	X	V	$\overline{\checkmark}$	$\overline{\checkmark}$	X	X	X	$\overline{\checkmark}$	X	Х	$\overline{\checkmark}$	X	Х	 ✓	X	X	X
Grace	V	V	$\overline{\checkmark}$	V	$\overline{\checkmark}$	Х	$\overline{\checkmark}$	$\overline{\checkmark}$	X	V	$\overline{\checkmark}$	X	Х	X	X	$\overline{\checkmark}$	X	Х	$\overline{\checkmark}$	X	Х	 ✓	X	X	X
Glacier	X	V	X	V	V	Х	$\overline{\checkmark}$	$\overline{\checkmark}$	X	V	$\overline{\checkmark}$	$\overline{\checkmark}$	$\overline{\checkmark}$	 ✓	V	 ✓	$\overline{\checkmark}$	V	$\overline{\checkmark}$	 ✓	$\overline{\checkmark}$	 ✓	$\overline{\checkmark}$	 ✓	$\overline{\mathbf{V}}$
Nordic	X	V	X	Х	X	Х	X	$\overline{\checkmark}$	X	Х	$\overline{\checkmark}$	X	Х	X	X	X	X	V	$\overline{\checkmark}$	X	$\overline{\checkmark}$	 ✓	X	X	$\overline{\mathbf{V}}$
Triline	V	V	$\overline{\checkmark}$	Х	X	Х	X	X	X	Х	$\overline{\checkmark}$	X	Х	X	X	X	V	V	$\overline{\checkmark}$	$\overline{\checkmark}$	$\overline{\checkmark}$	 ✓	X	 ✓	$\overline{\mathbf{V}}$
Midnight Black	V	V	$\overline{\checkmark}$	V	V	Х	X	$\overline{\checkmark}$	X	V	$\overline{\checkmark}$	X	Х	X	X	$\overline{\checkmark}$	V	V	$\overline{\checkmark}$	$\overline{\checkmark}$	$\overline{\checkmark}$	 ✓	$\overline{\checkmark}$	 ✓	$\overline{\checkmark}$
Majestic	X	$\overline{\checkmark}$	X	$\overline{\checkmark}$	V	Х	X	$\overline{\checkmark}$	X	V	V	V	$\overline{\checkmark}$	X	X	V	$\overline{\checkmark}$	V	$\overline{\checkmark}$	$\overline{\checkmark}$	V	 ✓	X	$\overline{\checkmark}$	$\overline{\checkmark}$
Cameo	$\overline{\checkmark}$	$\overline{\checkmark}$	$\overline{\checkmark}$	$\overline{\checkmark}$	$\overline{\checkmark}$	Х	$\overline{\checkmark}$	$\overline{\checkmark}$	X	V	$\overline{\checkmark}$	V	$\overline{\checkmark}$	$\overline{\mathbf{V}}$	V	V	X	Х	$\overline{\checkmark}$	X	X	 ✓	$\overline{\checkmark}$	X	X
Edge	X	$\overline{\checkmark}$	X	$\overline{\checkmark}$	$\overline{\checkmark}$	Х	$\overline{\checkmark}$	$\overline{\checkmark}$	X	$\overline{\checkmark}$	$\overline{\checkmark}$	V	$\overline{\checkmark}$	$\overline{\mathbf{V}}$	V	V	X	V	√	X	V	 ✓	V	X	$\overline{\checkmark}$
Trio Diamond	V	V	$\overline{\checkmark}$	V	V	Х	X	$\overline{\checkmark}$	X	V	$\overline{\checkmark}$	$\overline{\checkmark}$	$\overline{\checkmark}$	X	X	 ✓	X	V	$\overline{\checkmark}$	X	$\overline{\checkmark}$	 ✓	X	X	$\overline{\mathbf{V}}$
Deco	V	V	$\overline{\checkmark}$	Х	X	Х	X	X	X	Х	$\overline{\checkmark}$	X	X	$\overline{\mathbf{V}}$	V	X	$\overline{\mathbf{V}}$	$\overline{\checkmark}$	$\overline{\checkmark}$	$\overline{\checkmark}$	$\overline{\checkmark}$	 ✓	$\overline{\checkmark}$	 ✓	$\overline{\checkmark}$
Sycamore	V	V	$\overline{\checkmark}$	Х	X	Х	X	X	X	V	$\overline{\checkmark}$	X	X	X	X	$\overline{\mathbf{V}}$	X	Х	$\overline{\checkmark}$	X	Х	 ✓	X	X	X
Tate	V	 ✓	$\overline{\checkmark}$	V	$\overline{\checkmark}$	Х	$\overline{\checkmark}$	$\overline{\checkmark}$	Х	V	$\overline{\checkmark}$	$\overline{\checkmark}$	$\overline{\mathbf{V}}$	X	X	$\overline{\checkmark}$	X	 ✓	$\overline{\checkmark}$	X	$\overline{\checkmark}$	 ✓	Х	Х	$\overline{\checkmark}$
Enclosed Mini Blind	X	Х	X	Х	Х	Х	Х	 ✓	X	х	X	Х	X	X	Х	х	X	х	X	X	х	X	X	X	X

Glazed Sidelights and Toplights

For our Glazed Sidelights, there is an option for a full glazed or a split glazed with a centre transom. Complementary glass is also available to match up with many of our decorative units.

All toplights and sidelights must be coupled to the composite door.

Obscured Glass Options

All our door styles are also available in a standard range of carefully selected obscured glass options.









With a multitude of frame options and decorative glass choices, sidelights and toplights are designed to be an integral part of the entrance system.





IUIRFIELD SOLID

Composite Side Panel Options



Composite side panels are available to match selected door styles, or choose the Augusta Long which can go with any door.

Door Furniture

Standard Range

Standard Range **Colour Options**







Polished Smooth Black Chrome

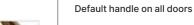


Premium Antique Black Satin



Graphite

Inline Lever Lever* Handle





* Split spindle version available

Inline Lever Pad Handle



Door sets with lever handles have a centrally set lock and hook locks close to the top and bottom.

All locks exceed current UK regulations and are made to high quality standards with ISO9001 and ISO14001 quality control.

Contemporary Knocker



Urn Knocker with spyhole (Optional)



Horsetail Knocker



Premium Doctor Knocker

Available in Polished Chrome and Gold



PAS 24 Security Letterplate



Standard Letterplate



Architectural Letterplate (Chrome, Graphite,

Gold, Antique Black)



Heritage Range

Heritage Range **Colour Options**







Chrome Black

Antique

Heritage Lever Lever Handle



Heritage Letterplate



Heritage Centre Door Pull Also available in Smooth Black



Heritage **Bull Ring Knocker** Also available in Smooth Black



Heritage Finger Pull Also available in Smooth Black



Stainless Steel Range

Stainless Steel Range Colour Options



Brushed Stainless Steel

Pull Bar Handles

Round Steel 600mm, 1200mm, 1800mm. As standard, Pull bars

are fitted externally only, with both a finger pull and thumbturn internally



Letterplate

(Finish complements contemporary pull bar)



Finger Pulls



Escutcheons



Door furniture images are for illustration purposes only and door furniture may be subject to change.

Colours and styles may vary from those illustrated as we sometimes have to change suppliers for these products due to stock issues.

Max/Min heights including Standard Outer frame heads



EUROCELL min width 805mm max width 1033mm min width 790mm max width 1018mm



















EUROCELL min width 834mm max width 1033mm min width 819mm max width 1018mm













MAXIMUM & eurocell MINIMUM HEIGHT Without Frame Extenders All together better Maximum Minimum Heights Heights includina includina standard standard outer frame outer frame Std 80mm PVC threshold 2131mm 2031mm Low 65mm PVC threshold 2117mm 2017mm Ali. Low Threshold 2086mm 1986mm Using slim Composite Door outerframe, the overall minimum

MAXIMUM & MINIMUM HEIGHT Without Frame Extenders Maximum Heights including standard outer frame Std 68mm

PVC threshold

Ali. Low Threshold

widths can be reduced by 29mm



2117mm

2085mm

in any case. Please contact your installer/ supplier for clarification

The minimum widths shown are the very minimum we can

supply a door at, however, this is dependant on the handle/lock

options required. For Eurocell

doors we do not recommend

65mm outer frame or 859mm in the standard 80mm outer frame

going below 830mm in slim

Minimum

Heights

including

standard

outer frame

2017mm

1985mm

Lockdown mode Hidden locks engage when attacked



FITTED AS STANDARD

ULTION

Home Defence System

Your Door The Weak **Point**

Millions of doors in the UK can be opened quietly in under 10 seconds with normal tools.

Even the most secure multipoint hook mechanisms are disabled when the cylinder lock is snapped.

Securing your doors with Ultion defends your home from this and all other known attack methods.

74% of intruders go through the door

43% get through the door by forcing the lock

forced locks are snapped

£2000 **GUARANTEE**

If an intruder snaps Ultion and breaks into your home we'll pay you £2000.

Register your lock for free www.ultion-lock.co.uk

Frame Colour **Options**

Additional colours and finishes available upon request.

Some colours may be special order depending on door opening direction and outerframe thickness. Please check with your installer/ supplier.

Frame colours may differ slightly from door colours.



 E
W G G
W
G
G
R
R
 Ir
Α
A A B
В
В
S C
С

EXTERNAL	INTERNAL
White	White
White Ash	White Ash
Golden Oak	Golden Oak
Golden Oak	White
Rosewood	Rosewood
Rosewood	White
Irish Oak	White
Anthracite Grey	Anthracite Grey
Anthracite Grey	White
Black Ash	Black Ash
Black Ash	White
Slate Grey	White
Chartwell Green	White
Cream White	White

GA-ILERY 44

Composite Door Collection



Homesafe Glazing and Locks Ltd Grange Road Chessington KT9 1EX

Tel 0203 742 4854

Email homesafegl@gmail.com



www.homesafegl.co.uk





